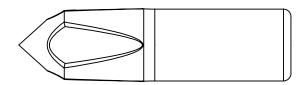
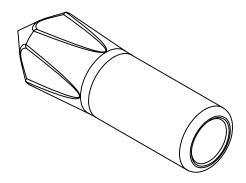
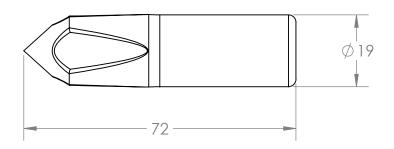
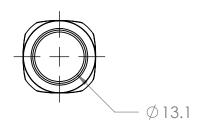
UNCONTROLLED COPY IF PRINTED









PROPRIETARY AND CONFIDENTIAL	
THE INFORMATION CONTAINED IN	L
THIS DRAWING IS THE SOLE PROPERTY	
OF FULTON INDUSTRIES AUSTRALIA	H
PTY. LTD. ANY REPRODUCTION IN	
PART OR AS A WHOLE WITHOUT THE	L
WRITTEN PERMISSION OF FULTON	1
INDUSTRIESAUSTRALIA PTY. LTD. IS	
STRICTLY PROHIBITED.	

DIMENSIONAL TO	DLERANCES:
(except where other Up to 6mm	wise stated) ±0.1mm

| 20,111111 | 20,111111 | 20,2 mm | 20,2 mm | 20,2 mm | 20,3 mm | 20,3 mm | 20,5 mm |

DO NOT SCALE DRAWING 2. REMOVE ALL SHARP EDGES AND BURRS.

		NAME	DATE
Y	DRAWN BY:	MD	03/05/06
	CHECKED BY:		

THIRD ANGLE PROJECTION

RANCES:
thed)
±0.1mm
±0.2 mm
±0.3 mm
±0.5 mm
±1.0 mm

1. ALL MEASUREMENTS ARE IN MILLIMETRES.

SIZE DWG. NO.

TITLE:

A4 658 - A4

SCALE: 1:1 SHEET 1 OF 1

FULTON INDUSTRIES AUSTRALIA PTY LTD TEL: 61 2 4323 4242 FAX: 61 2 4322 6197

EMAIL: sales@fultonindustries.com.au

TPS - 12

TAPERED STAR POINTS

REVISION

3 2